

	Centre Number			
	Can	didat	e Nu	mber
	Can	didat	e Nu	mber

General Certificate of Secondary Education 2017–2018

Double Award Science: Biology

Unit B1

Foundation Tier

[GSD11] *GSD11*

TUESDAY 15 MAY, AFTERNOON

TIME

1 hour.

INSTRUCTIONS TO CANDIDATES

Write your Centre Number and Candidate Number in the spaces provided at the top of this page.

You must answer the questions in the spaces provided.

Do not write outside the boxed area on each page or on blank pages.

Complete in black ink only. Do not write with a gel pen.

Answer all nine questions.

INFORMATION FOR CANDIDATES

The total mark for this paper is 70.

Figures in brackets printed down the right-hand side of pages indicate the marks awarded to each question or part question.

Quality of written communication will be assessed in Question 9(a).



1 (a) The photographs below show a beetle and an earthworm.



© gstalker / iStock / Thinkstock and © bazilfoto / iStock / Thinkstock

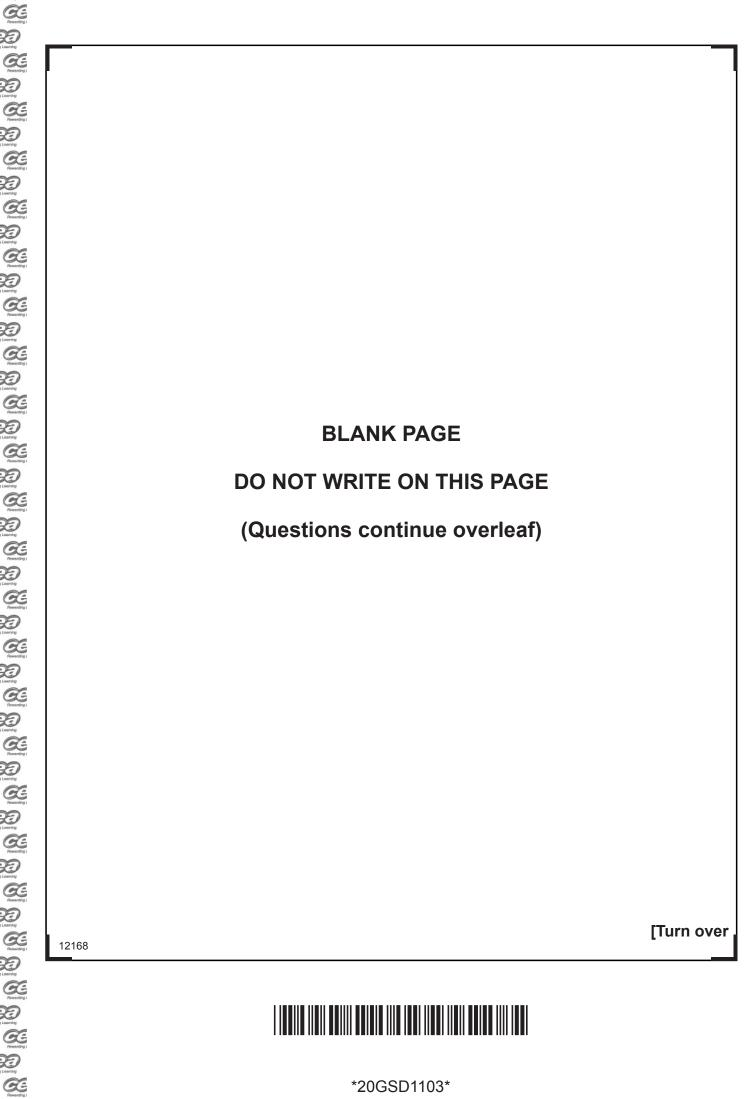
[1]

The beetle has two antennae.

	(i)	Give one other feature of the beetle.	[1]
	(ii)	Give one feature of the earthworm.	[1]
(b)	(i)	Name the group of animals the beetle belongs to.	[1]
	(ii)	Name the group of animals the earthworm belongs to.	[1]
(c)	Nar	me the apparatus used to collect small animals that crawl along the ground	

12168







2 (a) The diagram shows part of the carbon cycle. carbon dioxide in the air photosynthesis carbon compounds carbon compounds feeding in **B** in C death combustion Dead plants and animals D Name process A. [1] (ii) Name B, C and D. [3] (iii) Name the gas produced in photosynthesis. [1] 12168

Reversion

20 7 Loaning Rewarding

ROMENTED TO LEARNING

20

G:

D) Learning

20 y Learning

20

D Learning

DE Leaving

20

D Learning

20

20

20

20 Learning



Deforestation is the cutting down of large numbers of trees in forests.
(b) Describe and explain how deforestation affects the level of carbon dioxide in the atmosphere.
Description
Explanation
[3]

[Turn over

12168



3 (a) Use	e the terms in	the box below to a	nswer the questions	that follow.	
		ecology	community	classification	habitat	
	(i)	Give the terr	m that describes the	e place where an orga	anism lives.	[1]
	(ii)	Give the terr		e total number of orga	anisms of all the	
						[1]

Reversion

Do Loaning

Loaning

Reasurable

Describing

Constitution

Researcher

Learning

Rowarding 20 1

Powerthy

Theorythy

Theorythy

Theorythy

Theorythy

Theorythy

Reserving Learning

Remarks

Rowards

Flowerds

Flowerds

Rowards

Rowards

Rewarding 20

Research

Port

Control

Contr

Day Learning

Researcing

Towards

Flowards

J. Learning

Researching

Researching

D y Learning
Rewardin

Donas Tile

20 7 Learning

Rewarding PLearning



(b) There were **500 mice** in a woodland at the **start** of a month.

The table below shows the **changes** in the population of the mice by the **end** of the month.

Number of births	121
Number of deaths	102
Number of immigrants	5
Number of emigrants	11

(i) Use the equation below to calculate the **change** in the number of mice in the population at the **end** of the month.

Change in the number of mice = Number + Number of mice - Number of mice - Number of deaths - Number of emigrants

Show your working.

_____[2]

(ii) Give the **total number** of mice present in the woodland at the end of this month.

_____ [1]

(c) Suggest two possible reasons why some mice died in the woodland.

1. _____

2.

_____ [2]

[Turn over

12168

Company Compan



4 The table below shows some of the nutrients found in two types of crisp.

Nutrients in	Mass of nutrient in each type of crisp g/100 g		
the crisps	Type A	Type B	
Carbohydrate	53.0	53.0	
Salt	2.0	1.5	
Fat	33.5	28.0	

Type B crisp is a healthier food choice.

(a)	Use data from the table to support this statement.			
	[2]			

The maximum recommended intake of salt for an adult is 6 g per day. An adult ate 100 g of type A crisps in one day.

(b) Calculate the percentage of the maximum daily intake of salt this adult has eaten.

Give your answer to **one** decimal place.

Show your working.

12168

0/2	[3]
 . /0	[၁]

Rewards 20 1 Loaning

20

D

(c) Give two ways an unhealthy diet affects a person's health.

1. _____

2. ______ [2]



5 The diagram below shows a food web from a lake. brown trout dragonfly nymphs mayfly freshwater nymphs shrimps microscopic pondweed algae (a) Name a producer in this foodweb. [1] **(b)** Give the **two** trophic levels the brown trout is feeding at. $_$ and $_$ [2] (c) Use the food web above to complete the food chain containing four organisms. pondweed [2]

Company Compan

12168

[Turn over



6 (a) The photograph shows the growth response of plant seedlings growing in a tray with light coming from one direction.



© Graham Jordan / Science Photo Library

- (i) Draw an arrow beside the photograph to show the direction of the light that has produced this growth response in the seedlings. [1]
- (ii) Name this growth response in seedlings.

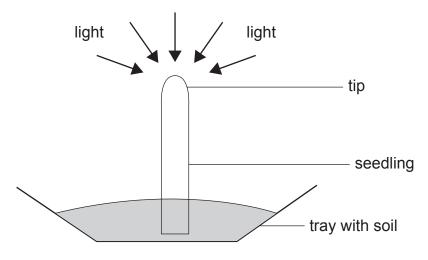
[1]

D Learning

Donardo



One other seedling was grown in a tray with light coming from all directions as shown in the diagram below.



Source: Chief Examiner

The seedling was left in the tray for four days.

(b)	Describe and explain the growth response of this seedling after four days in the
	light.

Description	
Explanation	
	[4]
	[7]

[Turn over

12168

Reading I



7 A student investigated the effect of temperature on the breakdown of starch by the enzyme amylase.

Research

G:

20

G:

D 7 Learning

G

D

20

20

20

20

20

20

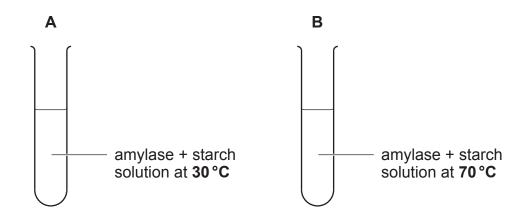
20

20

20

20

The diagram below shows how the student set up the investigation.



(a) Give two factors the student should have controlled in the investigation.

1.

2. ______ [2]

After four hours starch was still present in test tube **B**.

12168

(b) Use your knowledge of enzyme action to explain why.

(c)	Glu	cose is produced when starch is broken down by amylase.	
	(i)	Describe the test for glucose.	
			_ [2]
	(ii)	Complete the following sentence by writing in the blank space.	
		The test reagent for glucose changes colour from	
		to brick red when glucose is present.	[1]
(al\	0.0		
(d)	box	nplete the table below about digestive enzymes by writing in the empty es.	
			٦

Name of digestive enzyme	Region of digestive system where the enzyme acts
Amylase	
Lipase	
	Stomach

[3]

[Turn over





8 (a) The diagram below shows part of the mechanism that controls blood glucose High blood glucose level Normal blood glucose level Organ A Organ B Insulin released Name organ A. [1] (ii) Name organ B. [1] (iii) What type of substance is insulin? [1] 12168

Reversion

Donardo 2 Loaning 2 Loaning



	What effect does insulin have on blood gluc	
(ii)	Give two ways insulin acts to produce this e	effect on blood glucose levels.
	1	
	2	
		[2
Diabete	s is a condition that occurs when the blood g	lucose control mechanism fails.
(c) Give	e two symptoms of diabetes.	
1		

[Turn over

12168



(d) The table below shows the number of people with diabetes in Northern Ireland from 2012 to 2016.

Year	Number of people with diabetes in Northern Ireland
2012	75 837
2013	79 072
2014	81 867
2015	84 836
2016	88 305

Facts & Figures: Annual diabetes prevalence figures © The British Diabetic Association operating as Diabetes UK

(i)	Describe the overall trend in the number of people with diabetes in Northe Ireland from 2012 to 2016. Use data from the table to support your answer.	ern
		[2]
(ii)	Suggest one reason for this trend.	
		[1]
(iii)	Use the data in the table above to calculate the percentage change in the number of people with diabetes in Northern Ireland from 2012 to 2016.	
	Give your answer to one decimal place.	
	Show your working.	

_ % [3]

Reservin

Do Loaning

Loaning

Reasurable

G.

E Conting

DE Learning

DE LEARNING

DE Leaving

20



9 (a) Describe the steps used in testing a leaf for starch. Give the reason for each step. In this question you will be assessed on your written communication skills, including the use of specialist scientific terms. [6] (b) Give the colour change that occurs when the starch test is carried out on a leaf that contains starch.		
In this question you will be assessed on your written communication skills, including the use of specialist scientific terms.	9 (a)	Describe the steps used in testing a leaf for starch.
skills, including the use of specialist scientific terms.		Give the reason for each step.
(b) Give the colour change that occurs when the starch test is carried out on a leaf that contains starch.		In this question you will be assessed on your written communication skills, including the use of specialist scientific terms.
(b) Give the colour change that occurs when the starch test is carried out on a leaf that contains starch.		
(b) Give the colour change that occurs when the starch test is carried out on a leaf that contains starch.		
(b) Give the colour change that occurs when the starch test is carried out on a leaf that contains starch.		
(b) Give the colour change that occurs when the starch test is carried out on a leaf that contains starch.		
(b) Give the colour change that occurs when the starch test is carried out on a leaf that contains starch.		
(b) Give the colour change that occurs when the starch test is carried out on a leaf that contains starch.		
(b) Give the colour change that occurs when the starch test is carried out on a leaf that contains starch.		
(b) Give the colour change that occurs when the starch test is carried out on a leaf that contains starch.		
(b) Give the colour change that occurs when the starch test is carried out on a leaf that contains starch.		
(b) Give the colour change that occurs when the starch test is carried out on a leaf that contains starch.		
(b) Give the colour change that occurs when the starch test is carried out on a leaf that contains starch.		
(b) Give the colour change that occurs when the starch test is carried out on a leaf that contains starch.		
(b) Give the colour change that occurs when the starch test is carried out on a leaf that contains starch.		
(b) Give the colour change that occurs when the starch test is carried out on a leaf that contains starch.		
(b) Give the colour change that occurs when the starch test is carried out on a leaf that contains starch.		
(b) Give the colour change that occurs when the starch test is carried out on a leaf that contains starch.		
that contains starch.		[6]
to	(b)	Give the colour change that occurs when the starch test is carried out on a leaf that contains starch.
		to

Totality

Totali



THIS IS THE END OF THE QUESTION PAPER

Research
Research
Research
Research
Research
Research
Research
Research
Research

Research

Research

Research

Research

G.

Romanding

Learning

G.

DED 7 Learning

20

DE J. Learning

20

20

20

20

Romanding


20

1 Learning

20

BLANK PAGE DO NOT WRITE ON THIS PAGE







DO NOT WRITE ON THIS PAGE

For Examiner's use only		
Question Number	Marks	
1		
2		
3		
4		
5		
6		
7		
8	-	
9		

Total Marks

Examiner Number

Permission to reproduce all copyright material has been applied for. In some cases, efforts to contact copyright holders may have been unsuccessful and CCEA will be happy to rectify any omissions of acknowledgement in future if notified.

